

CM4-DUAL-ETH-BASE Multi-level Box



Marc Borowczak

[VIEW IN BROWSER](#)

updated 15. 5. 2022 | published 15. 5. 2022

Summary

A multi-level box designed specifically for the CM4-DUAL-ETH-BASE and Raspberry CM4 module board



9.60 hrs



1 pcs



0.20 mm



0.40 mm



PET



107 g



Prusa
MK3/S/S+

[Hobby & Makers](#) > [Electronics](#)

Tags: [raspberrypi](#) [cm4](#) [cm4io](#)

This multi-level box can be printed in a single print. You will need the base and top. Other levels accommodate a portable USB3.2 SSD (Samsung Portable SSD T7) and a multi port USB 3.2 Gen1 HUB HAT. All ports (CSI/DSI/Dual ETH) have corresponding openings, including RPI cameras, Wifi antenna and a Noctua Fan fits perfectly. Power input and SIM slot also included.

Model files



cm4_box.stl









cm4_box.3mf

Print files



cm4_box_02mm_petg_mk3s_9h36m.gcode

 PET  0.40 mm  0.20 mm  9.60 hrs  107 g  Prusa MK3/S/S+

License

This work is licensed under a
[Creative Commons \(4.0 International License\)](https://creativecommons.org/licenses/by-nc/4.0/)



Attribution-NonCommercial

- ✗ | Sharing without ATTRIBUTION
- ✓ | Remix Culture allowed
- ✗ | Commercial Use
- ✗ | Free Cultural Works
- ✗ | Meets Open Definition