



Shotgun with Working Bolt Action for Props3dPros M41A

 KevinsHope

[VIEW IN BROWSER](#)

updated 17. 5. 2022 | published 17. 5. 2022

Summary

This is my modified version of the pump action shotgun for Prop3DPros BEAUTIFUL M41A Pulse Rifle. I wanted a bolt...

[Hobby & Makers](#) > [Other Ideas](#)

Tags: [alien](#) [aliens](#) [m41apulserifle](#)

This is my modified version of the pump action shotgun for Prop3DPros BEAUTIFUL M41A Pulse Rifle. I wanted a bolt action when you use the pump. YOU will find full instructions on how to build this at the following link. Let me know if this link does not work. <https://www.dropbox.com/s/ga02x7veta8wi7l/Underside%20Shotgun%20with%20Pump%20Action%20Instructions.docx?dl=0>

Print Settings

Printer Brand:

Crealitiy

Printer:

Ender 3

Rafts:

Yes

Supports:

No

Resolution:

200

Infill:

20

Filament: 3DBaba PLA

Notes:

YOu will need M3 screws for this build.

Category: Hobby


Model files



shotgunbarrel2.stl




shotgunbolt1.stl




shotgunbody.stl



shroudcap.stl



shotgunbarrel1.stl



shotgunpump.stl



fullshroud.stl



shotgunbolt2.stl

[Find source .stl files on Thingiverse.com](#)

License ©



This work is licensed under a
Creative Commons (4.0 International License)

Attribution

- ✗ | Sharing without ATTRIBUTION
- ✓ | Remix Culture allowed
- ✓ | Commercial Use
- ✓ | Free Cultural Works
- ✓ | Meets Open Definition