



Mini PSU bracket for Tukkar TLX case

 isitgeorge

[VIEW IN BROWSER](#)

updated 3. 8. 2022 | published 3. 8. 2022

Summary

For mounting the Prusa Mini PSU onto the exterior of the Tukkar TLX acrylic case



3.05 hrs



1 pcs



0.20 mm



0.40 mm



PET



52 g



Prusa MINI /
MINI+

[3D Printers](#) > [Accessories](#)

Tags: [prusamini](#) [psumount](#) [tukkari](#) [tukkaritlx](#)

Provides the ability to mount the Prusa Mini PSU onto the exterior of the Tukkar TLX case. I kept the design with ease of printing in mind, so use of two zip ties are required to mount the PSU to the bracket.

Use the existing case screws to mount the bracket. Originally printed in PETG but should be fine with any filament.

For printing on a Mini, use no brim so that the model fits on the build plate.

Model files



minipsubracketfortukkari.stl








minipsubracketfortukkari.f3d

Print files



minipsubracketfortukkari_02mm_petg_mini_3h3m.gcode

 PET  0.40 mm  0.20 mm  3.05 hrs  52 g  Prusa MINI / MINI+

License ©



This work is licensed under a
[Creative Commons \(International License\)](#)

Public Domain

- ✓ | Sharing without ATTRIBUTION
- ✓ | Remix Culture allowed
- ✓ | Commercial Use
- ✓ | Free Cultural Works
- ✓ | Meets Open Definition