



Duplo Toolo replacement wheel bolt



CAD-Guy

[VIEW IN BROWSER](#)

updated 5. 8. 2022 | published 5. 8. 2022

Summary

replacement wheel bolt for Duplo Toolo rims



1.38 hrs



1 pcs



0.10 mm



0.40 mm



PET



4 g



Prusa
MK3/S/S+

[Toys & Games](#) > [Building Toys](#)

Tags: [duplo](#)

Many of our threads are broken, so i decidet to repalce them with the old (not slotted) version.

You have to push out the broken bolt with violence (a hammer) from the thread side and push in the new one from the head (screwdriver drive) side.

PETG without support is recomended.

Model files



toolo-radschraube.stl







toolo-radschraube.3mf

Print files



toolo-radschraube_01mm_petg_mk3s_1h23m.gcode

 PET  0.40 mm  0.10 mm  1.38 hrs  4 g  Prusa MK3/S/S+

License ©



This work is licensed under a
[Creative Commons \(4.0 International License\)](https://creativecommons.org/licenses/by-nc-sa/4.0/)

Attribution—Noncommercial—Share Alike

- ✗ | Sharing without ATTRIBUTION
- ✓ | Remix Culture allowed
- ✗ | Commercial Use
- ✗ | Free Cultural Works
- ✗ | Meets Open Definition