

AV Access KVM Rack Mount Shim



Jason

[VIEW IN BROWSER](#)

updated 10. 11. 2022 | published 10. 11. 2022

Summary

There is not rackmount kit for the AV Access extenders. We wanted them cleanly on the rackmount shelf, with the status...

[Hobby & Makers](#) > [Other Ideas](#)

Tags: [bracket](#) [mountingbracket](#) [network](#)

There is not rackmount kit for the AV Access extenders. We wanted them cleanly on the rackmount shelf, with the status lights visible, without any screws so I designed these shims. The notched semi circle denotes the outside edge so you know the right from left sides if you print a stack.

Print Settings

Printer Brand:

Prusa

Printer:

I3 MK3S

Rafts:

No

Supports:

No

Resolution:

.2

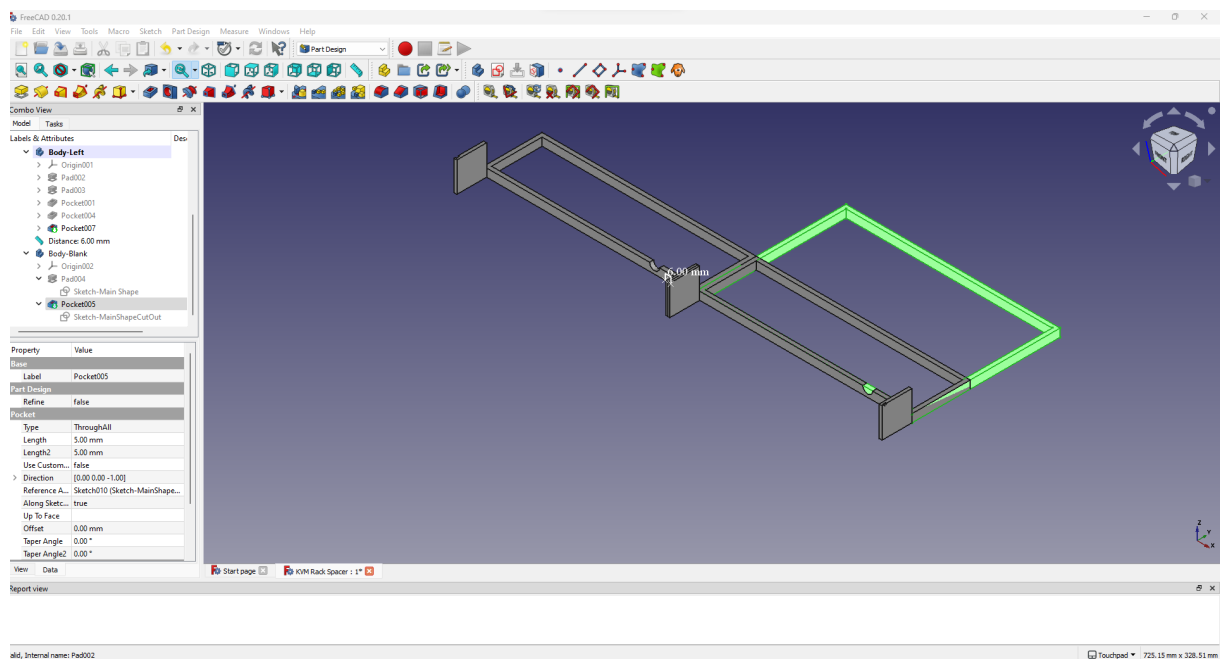
Infill:

15%

Filament: Amazon Basics PETG Black How I Designed This


=====

Designed in FreeCad




Category: Other

Model files




kvm_rack_spacer-body-left.stl



kvm_rack_spacer-body-blank.stl



kvm Rack Spacer Body Right.stl



kvm Rack Spacer Foot.stl

[Find source .stl files on Thingiverse.com](#)

License

This work is licensed under a
Creative Commons (4.0 International License)



Attribution

-
- ✗ | Sharing without ATTRIBUTION
 - ✓ | Remix Culture allowed
 - ✓ | Commercial Use
 - ✓ | Free Cultural Works
 - ✓ | Meets Open Definition