



## Scissor Handles Repair

 **LargeMollusk91\_3D**

[VIEW IN BROWSER](#)

updated 31. 7. 2023 | published 31. 7. 2023

### Summary

With this kit you can repair your broken scissors!!

[Household](#) > [Kitchen](#)

Tags: [scissors](#) [scissor](#) [scissorhandle](#) [scriissors](#) [handle](#)  
[handles](#)

**Print the** PRINT THIS FIRST TO SEE IF YOUR SCISSORS FIT.obj **file first to see if your scissors are compatible with theese handles.**

**Use 100% infill for best result.**

PLA works just fine.

remember to enable support.

After printing, you should glue the handles to the metal blades with any glue of your choice that attaches to metal.

Both of the handles are identical so print the file 2 times

**This remix is based on**



## Repair of scissor handles

by Maspat971

## Model files



**scissor-handle.obj**

☐ print 2 of thesee



**print-this-first-to-see-if-your-scissors-fit.obj**






☐ SEE PHOTOS FOR DETAILS

## License

This work is licensed under a  
**GNU**



**General Public License v2.0**

- 
-  | Sharing without ATTRIBUTION
  -  | Remix Culture allowed
  -  | Commercial Use
  -  | Meets Open Definition
  -  | Share under the same license