

## UHK 60 v2 palm rests



madhead

[VIEW IN BROWSER](#)

updated 8. 12. 2023 | published 8. 12. 2023


### Summary

Make your own palm rests for your UHK 60 v2 using CNC or 3D printing with these two simple... STEPs!


[Gadgets](#) > [Computers](#)

Tags: [keyboard](#) [mechanicalkeyboard](#) [palmrest](#) [uhk](#)  
[ultimatehackingkeyboard](#)


### Model files




**left.step**



**right.step**



**left.stl**



**right.stl**



**palm-rest.fcstd**

## License ©



This work is licensed under a  
[Creative Commons \(4.0 International License\)](#)

**Attribution—Noncommercial—Share Alike**

- ✗ | Sharing without ATTRIBUTION
- ✓ | Remix Culture allowed
- ✗ | Commercial Use
- ✗ | Free Cultural Works
- ✗ | Meets Open Definition