

Voron cable management



Locki

[VIEW IN BROWSER](#)

updated 3. 8. 2023 | published 3. 8. 2023

Summary

Cable management for Voron 350 with din rails, use double side 3m tape. I have two PSU.

[3D Printers](#) > [3D Printers - Upgrades](#)


Tags: [cable](#) [management](#) [voron](#)

Remix for voron 350, use supports. Print from ABS/ASA or what you want. CableDuctBody and CableDuctCover are original files. Rest is remixed from step files.

Sizes:

- 140 mm original
- 168 mm remix
- 368 mm remix

This remix is based on



Model files




368-mm-top.stl




164-mm-top.stl



cableductcover.stl



cableductbody.stl



164-mm-bottom.stl



368-mm-bottom.stl

License

This work is licensed under a
GNU



General Public License v2.0

- ✗ | Sharing without ATTRIBUTION
- ✓ | Remix Culture allowed
- ✓ | Commercial Use
- ✓ | Meets Open Definition
- i | Share under the same license