

Doctor Who 12th Sonic Screwdriver Prop



Micro Center

[VIEW IN BROWSER](#)

updated 6. 12. 2023 | published 6. 12. 2023

Summary

The Doctor Who 12th Sonic Screwdriver is assembled with some minor application of glue but mostly snap fits.

[Costumes & Accessories](#) > [Props](#)

Tags: [filament](#) [cosplay](#) [prop](#) [screwdriver](#) [drwho](#)
[sonicscrewdriver](#) [microcenter](#) [inlandfilament](#)

12th Doctor Who 12th Sonic Screwdriver

Inland Filament Used:

- [Cyan Blue Silk](#)
- [Dual Color Silk Gold-Grey](#)
- [Silver PLA](#)
- [Inland Filament on Amazon](#)

Printer Settings:

- Nozzle Temp: 215°
- Bed Temp: 60°
- Organic Supports Used Everywhere
- 15% Infill
- Print Time: 5 Hours

- Assembly Time: 10 Minutes

Model:


- Some pieces require glue, but most are assembled with snap fits

STL designed by [studleyavocado](#)

Model files



base-blue.stl



rod-shaft-blue.stl




tip.stl



rod-shaft-blue-2.stl



handle.stl



wheel-casing.stl



collar-gold.stl



base-gold.stl



heater.stl



rod-4.stl



arm-4.stl



wheel-housing-silver.stl



arm-3.stl



arm1.stl




butt.stl



collar.stl



arm-2.stl



wheel-cap.stl



wheel.stl



clamp-left.stl



handle-base.stl



heatsink.stl



clamp-right.stl

License ©

This work is licensed under a
[Creative Commons \(4.0 International License\)](#)



Attribution-NonCommercial

- ✗ | Sharing without ATTRIBUTION
- ✓ | Remix Culture allowed
- ✗ | Commercial Use
- ✗ | Free Cultural Works
- ✗ | Meets Open Definition

