



Christmas flexi tie/ cravatta flessibile di natale



Mazze

[VIEW IN BROWSER](#)

updated 9. 12. 2023 | published 9. 12. 2023

Summary

I recreated the various pieces of the tie to speed up assembly. I also made some Christmas-themed accessories for tie.



16.63 hrs



3 pcs



0.20 mm



0.40 mm



PLA



87 g



Prusa
MK3/S/S+

[Fashion](#) > [Other Fashion Accessories](#)


Tags: [christmas](#) [party](#) [tie](#) [flexible](#) [christmasdecoration](#)
[tissue](#) [partydecor](#) [natale](#) [cravatta](#)

The tie is fastened to the first button of the shirt. the knot has a joint to slide the button inside.



how to print a christmas tie

first print plate with inside (green) of the tie and knot connector



**second print plate with
outside of the tie (red and
white) and knot**

**Christmas-themed accessories
for tie**

how to assemble

**(next to the component in the
photo you will find the name
of the file)**

**-knot (use a piece of filament
to assemble the knot
connector. heat with a flame
and flatten the ends of the
thread to prevent it from
coming out))**

-extra length (optional)

**-part 1 (green) + external
(red)**

**-2 pieces of "tie part
1-2-3-4 connector" (white)**

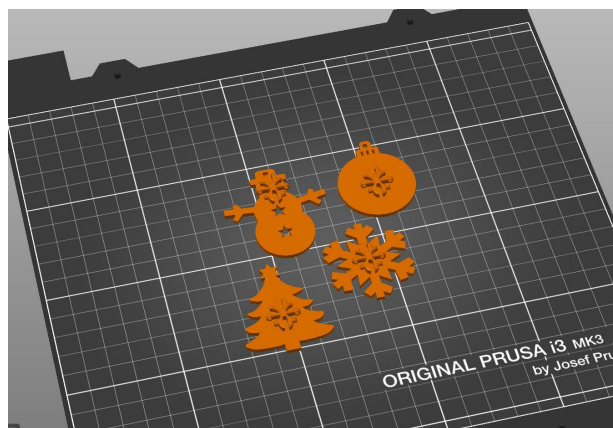
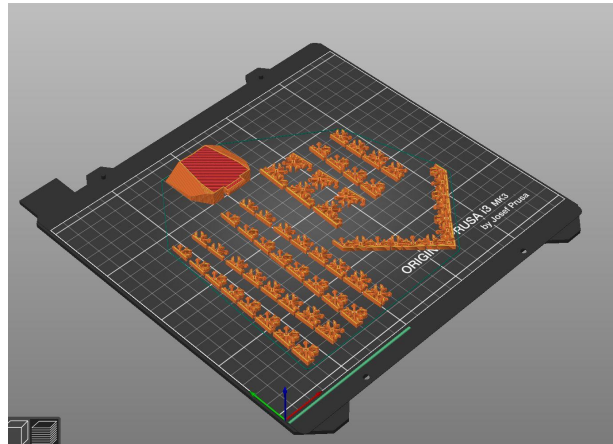
-part 2 (green) + external (red)

-2 pieces of "tie part 1-2-3-4 connector" (white)

-part 3 (green) + external (red)


-last 2 pieces of "tie part 1-2-3-4 connector" (white)

-part 4 (green) + external (red)



to connect the accessories it is necessary to remove a single piece of the tie where you prefer. the accessory is already printed with the piece.

Special thanks to
[@BrettSilva_480717](#) for a design
and @jbergmans
(thingiverse.com).



This remix is based on



Flexi Tie V2
by Brett Silva



Flat fabric (3mm)
by jbergmans

Model files




tie-knot.stl




tie-knot-connector.stl



part-1.stl




part-1-external.stl




part-2.stl



part-2-external.stl



part-3.stl



part-3-external.stl



part-4.stl



part-4-external.stl



tie-part-1-2-3-4-connector.stl



christmas-ball.stl




snowman.stl



snow-flake.stl



christmas-tree.stl



extra-length-optional.stl



extra-length-external-optional.stl



tie-without-optional-part.3mf



single-body-optional-if-you-want-to-customize-a-sin... .stl

Print files



tie-green_02mm_pla_mk3s_11h8m.gcode

🌀 PLA 🌀 0.40 mm ≡ 0.20 mm ⌚ 11.14 hrs ⚖️ 53 g 🖨️ Prusa MK3/S/S+



tie-red_02mm_pla_mk3s_4h27m.gcode

🌀 PLA 🌀 0.40 mm ≡ 0.20 mm ⌚ 4.45 hrs ⚖️ 24 g 🖨️ Prusa MK3/S/S+



christmas-themed-accessories-for-tie.gcode

PLA 0.40 mm 0.20 mm 1.04 hrs 10 g Prusa MK3/S/S+

License

This work is licensed under a
[Creative Commons \(4.0 International License\)](#)



Attribution

- ✗ | Sharing without ATTRIBUTION
- ✓ | Remix Culture allowed
- ✓ | Commercial Use
- ✓ | Free Cultural Works
- ✓ | Meets Open Definition